
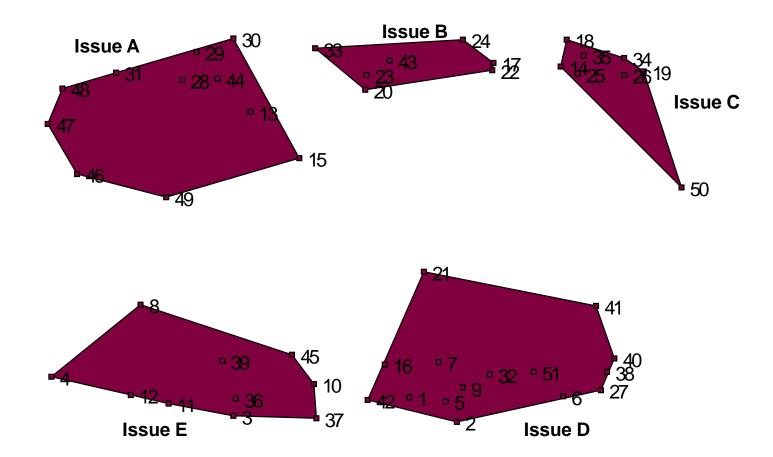
## HYPOTHETICAL 50 ITEM POINT MAP



Each point represents one unique item – distance between points show how closely related items may or may not be

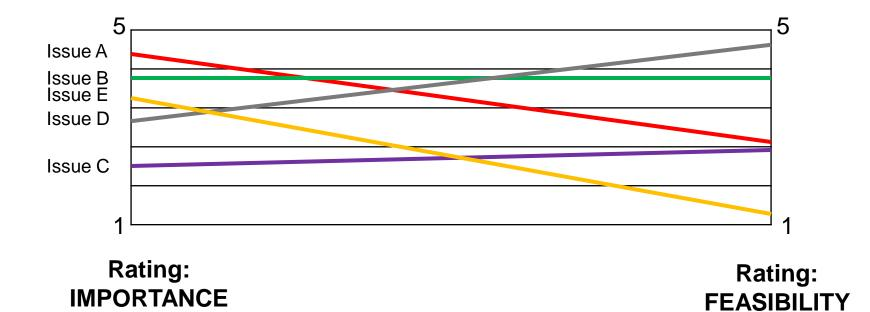
## HYPOTHETICAL FINAL CLUSTER MAP (50 ITEMS; 5 CLUSTERS)



Point map leads to the creation of a cluster map, where similar items are grouped together and given a name (based on input from participants)

## HYPOTHETICAL Rating Comparison

## 5= Very High; 1 = Very Low



Further data analysis allows for cluster-level data to be compared based on project-driven rating scales